



4 November 2021



nib

Chairman David Gordon

Acknowledgement of country





Image: nib Reflect RAP artwork by proud Barkindji, Malyangapa woman and artist Jasmine Craciun.

nib acknowledges Aboriginal and Torres Strait Islander peoples as the First Australians, and pays respect to Elders past, present and emerging across all the lands on which we operate.

We acknowledge the rich and meaningful contribution they make to life and culture in Australia, and we aim to be a partner in improving the quality of life and health of Aboriginal and Torres Strait Islander peoples.

For our New Zealand viewers e ngā iwi, e ngā Mana, Tēnā koutou katoa!

nib's board and executive



Board

David Gordon Chairman and Independent Non-Executive Director

Lee Ausburn Independent Non-Executive Director

Donal O'Dwyer Independent Non-Executive Director

Anne Loveridge Independent Non-Executive Director

Peter Harmer Independent Non-Executive Director

Jacqueline Chow Independent Non-Executive Director

Mark Fitzgibbon Managing Director and Chief Executive Officer

Executive


Roslyn Toms Group Executive Legal and Chief Risk Officer

(General Counsel and Company Secretary)

Nick Freeman Group Chief Financial Officer

Agenda





Item 1	Consideration	of Reports
--------	---------------	------------

Item 2 Remuneration Report

Item 3 Election of Mr Peter Harmer

Item 4 Re-election of Ms Jacqueline Chow

Approval of Participation in Long-Term

Incentive Plan

Item 6 Amendments to nib's Constitution

People's choice vote



BrainPark (Monash University)

The funding will enable
BrainPark to expand their
PEAK program. The program
seeks to embed regular
physical exercise into the
lifestyles of Australian
university students to improve
their mental health, cognitive
health and brain health.



winner

Cancer Council NSW

With the \$40,000,
Cancer Council NSW will
build on their social media
campaign to raise awareness
of the link between alcohol
and cancer as well as help
to change Australians
intentions about reducing
alcohol consumption.



The Butterfly Foundation

The additional funding
would allow Butterfly
Foundation to make their
recently
launched BodyKind Families
program more inclusive and
accessible to Australian families
to help address body image
concerns and eating disorders
amongst teens.











Chairman's presentation

Supporting our members and the community through COVID-19



\$60m

Support package to date for members and community



\$15m

Return to eligible members



\$1.5m
COVID-19 community response across Australia and New Zealand together with nib foundation



Our purpose: your better health



378,900 hospital admissions



3.9 million dental, optical and ancillary visits



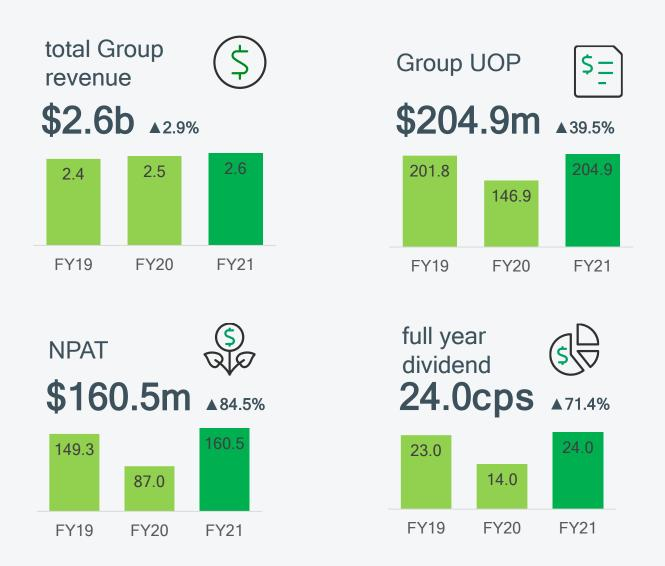
\$1.8 billion benefits paid¹ (up 14.5% on FY20)

nib



^{1.} Net claims incurred excluding risk equalisation and COVID-19 provision.

FY21: Group financial results





Sustainability - FY21 highlights

Support of Ngãti Whãtua Õrãkei iwi members

Responsible Investment Policy

Distributed Work Policy

100% renewable energy


Diversity & Inclusion Plan

Reflect Reconciliation Plan

Inaugural Modern Slavery Statement P2P journey underway

Carbon neutral commitment

Our sustainability targets for the year ahead are outlined in our 2021 Sustainability Report.



nib foundation



\$1.9m

promoting prevention, enabling equality and empowering communities.



\$1.5m

COVID-19 community response across Australia and New Zealand together with nib.



>\$23m

Funding distributed since 2008.



Board succession

nib

- Succession planning and ensuring we have the right skills mix, diversity and experience is a priority.
- Retirement of Mr Steven Crane July 2021.
- Mr David Gordon appointed as Chair in July 2021.
- Appointment of Mr Peter Harmer in July 2021.



David Gordon



Mark Fitzgibbon



Lee Ausburn



Donal O'Dwyer



Anne Loveridge



Jacqueline Chow



Peter Harmer










Thank you

Chief Executive Officer & Managing Director

Mark Fitzgibbon



Q1 FY22 business update



Group premium revenue

\$669.5m ▲8.5%¹



iihi policyholder loss

▼1,301 ▼0.1%²



arhi policyholder growth

3,829 ▲0.6%²



nz policyholder growth

1,605 ▲ 1.3%²



arhi estimated claims³

\$442.5m ▼2.4%



travel sales (of comparable pre-COVID period4)

5% for domestic

27% for international



Group DCL

\$49.8m

arhi \$46.2m, nz \$3.6m



ING distribution partnership launched

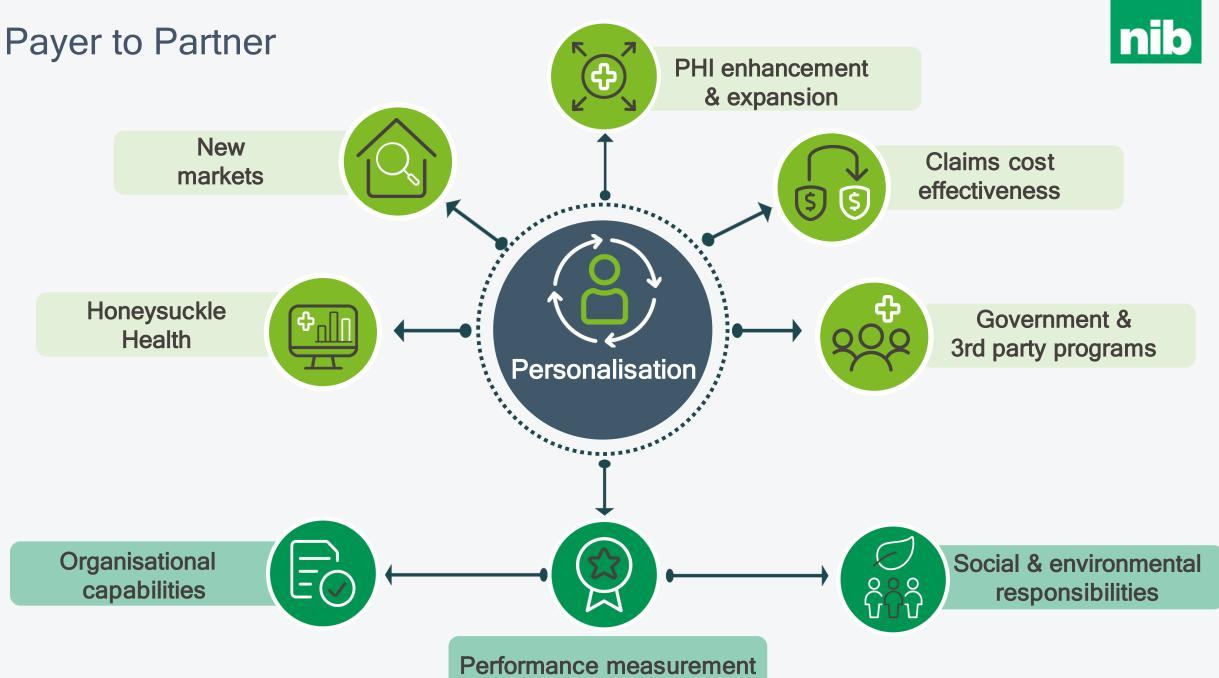


Growth compared to 1Q21

Growth since 30 June 2021

Estimated combination of hospital claims, risk equalisation obligation and ancillary claims including an additional \$12.2m DCL provision. 2.4% lower than 1Q20 and 5.1% lower if the additional DCL provision is excluded

^{4.} Comparable pre-covid period of 1Q20











Thank you